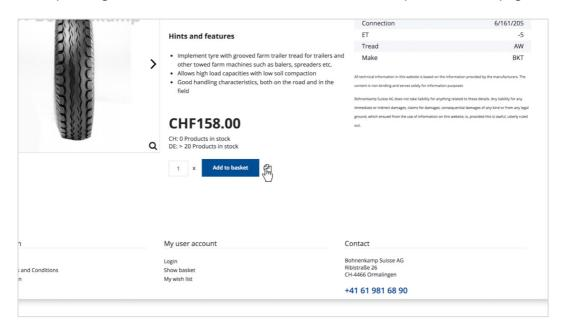
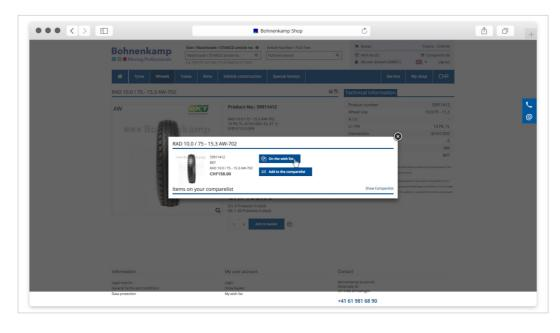


Whishlist

1. If you wish to place a product onto your wishlist, just do so by clicking on the corresponding wishlist-icon on the the list of results or the product detail page.

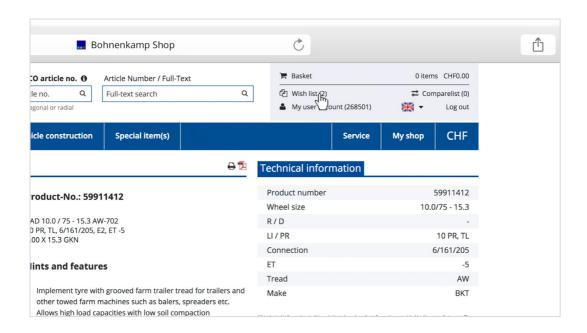


2. A popup opens up, in which you have to press the button "On the wishlist".



3. You can open your personal wishlist by clicking to the corresponding menu item in the top right corner or find it in your user account.





4. From your whishlist you can move one or several items into the basket. With the delete icon you remove items from your whishlist.

